SAMUEL HEATH

Product Number: V740F-A

Description: Exposed thermostatic shower valve



Standards





Flow rates

Gallons/Min	1.5 PSI	7.3 PSI	14.5 PSI	29.0 PSI	43.5 PSI	58.0 PSI	72.5 PSI
		2.1	3.1	4.8	5.3	6.1	6.9

Flow rate data provided is indicative of each product and is given in open outlet conditions. Installation design, external connections and fittings not supplied may affect the data provided.

Finishes Available







Non Lacquered

Brass



(US15)











Chrome Plate



Antique Brass Matt

Antique Brass

Amber Brass

Anthracite

Urban Brass with Matt Black

City Bronze

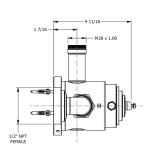
Matt Black Chrome Urban Brass Matt Lacquered



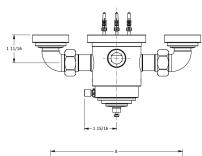


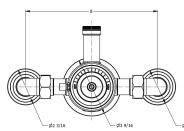


Specification Drawing



US Customer Service Federal I.D. No. 58-1504682 Email: usa@samuel-heath.com





Specification Enquiries

Design Centre Chelsea Harbour 1st Floor, North Dome, London **SW10 0XE**

Tel: 020 7352 0249

Email: showroom@samuel-heath.com

UK Customer Service Leopold Street Birmingham B12 0UJ

Tel: +44 121 766 4200 Email: info@samuel-heath.com